

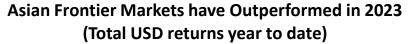


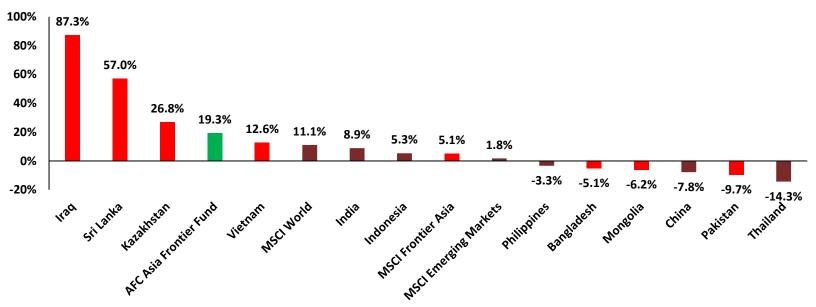
AFC Quarterly Webinar October 2023

AFC Quarterly Webinar – October 2023

AFC Asia Frontier Fund

AFC Asia Frontier Fund and Asian Frontier Markets have Outperformed



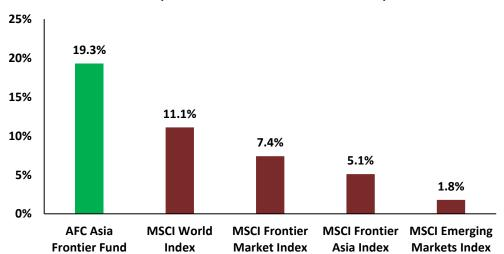


Source: Bloomberg, total USD returns between 30th December 2022 -30th September 2023

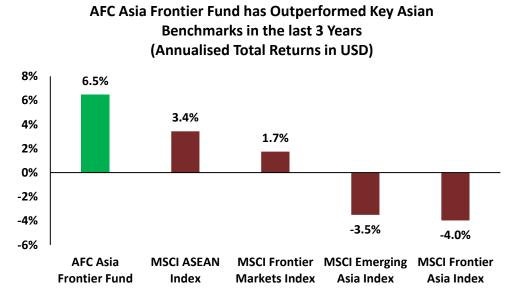
- Asian frontier markets have significantly outperformed the region.
- Iraq, Sri Lanka, and Kazakhstan are among the Top 10 performing markets globally in 2023.
- Rally in Asian frontier markets is in-line with our call made at the start of 2023.

AFC Asia Frontier Fund and Asian Frontier Markets have Outperformed

AFC Asia Frontier Fund has Outperformed Global Markets in 2023 (Year to date Total Returns in USD)



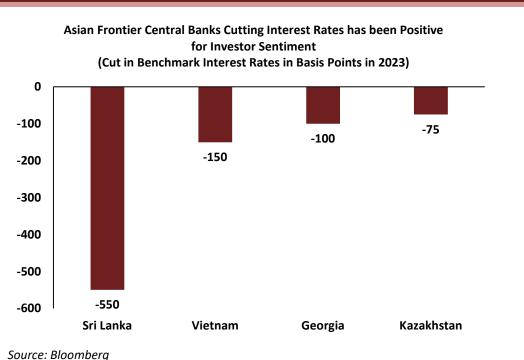
Source: Bloomberg, total USD returns between 30th December 2022 - 30th September 2023

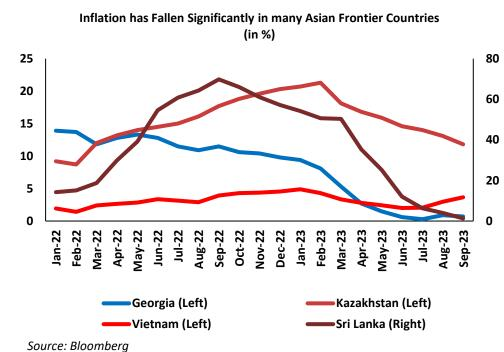


Source: Bloomberg, total USD returns between 30th December 2022 - 30th September 2023

- AFC Asia Frontier Fund has outperformed global markets in 2023.
- All round performance in AFC Asia Frontier Fund in 2023 gains led by Iraq, Kazakhstan, Sri Lanka, Vietnam, Cambodia, and Georgia.
- AFC Asia Frontier Fund has outperformed the MSCI Emerging Asia Index and MSCI ASEAN Index in last 3 years.

Lower Interest Rates have been a Key Differentiator for Asian Frontier Markets in 2023

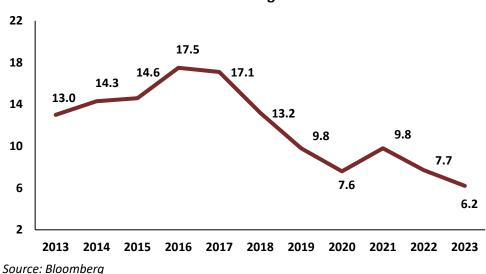




- Key trigger has been falling inflation and lower interest rates.
- Asian frontier central banks should remain neutral/dovish in 2024 as interest rates were raised very aggressively in 2022.

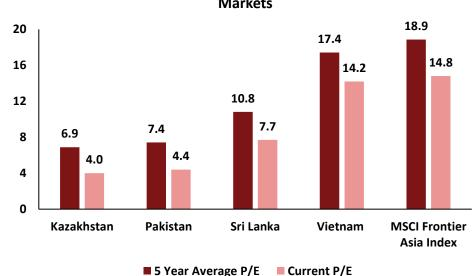
Discounted Valuations have also been a Key Trigger for the Rally

The AFC Asia Frontier Fund Trades at an All-time Low P/E ratio - Positioned for a Strong Re-Rating as Interest Rates Ease and Earnings Recover



Valuations at a Big Discount to History in Asian Frontier

Markets



Source: Bloomberg

- AFC Asia Frontier Fund trading at all time low P/E ratio.
- Asian frontier markets continued to be well positioned for a re-rating.

Kaspi – A Highly Profitable Fintech Play (5% weight in the fund)

Kaspi is the Most Profitable Fintech Company in Frontier and Emerging Markets

Transpirit the III		intech Company i			
					2024
					Estimated
				Market Cap	Net Profit
Ticker	Company	Country/Region	2024 P/E	(USD mn)	(USD mn)
KSPI LI Equity	Kaspi	Kazakhstan	8.6	17,548	2,063
ALE PW Equity	Allegro	Poland	21.1	7,196	334
SE US Equity	Sea Ltd.	South East Asia	24.4	25,283	1,048
MELI US Equity	Mercado Libre	Latin America	40.6	58,592	1,442
PAYTM IN Equity	Paytm	India	NA	7,534	33
GOTO IJ Equity	GoTo Gojek	South East Asia	NA	4,538	-380
GRAB US Equity	Grab	South East Asia	NA	12,766	-161

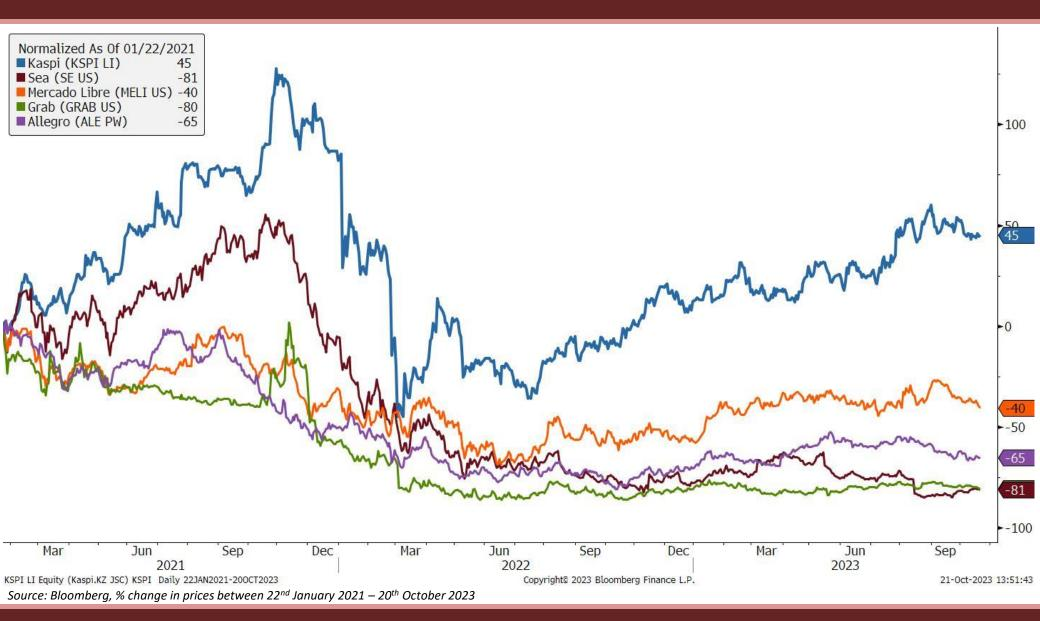
Source: Bloomberg

Some Big Bang Fintech IPOs are Under Water

Ticker	Company	Country/Region	IPO Price	Current Price
KSPI LI Equity	Kaspi	Kazakhstan	USD 33.75	USD 92
PAYTM IN Equity	Paytm	India	INR 2150	INR 988
GOTO IJ Equity	GoTo Gojek	South East Asia	IDR 338	IDR 60

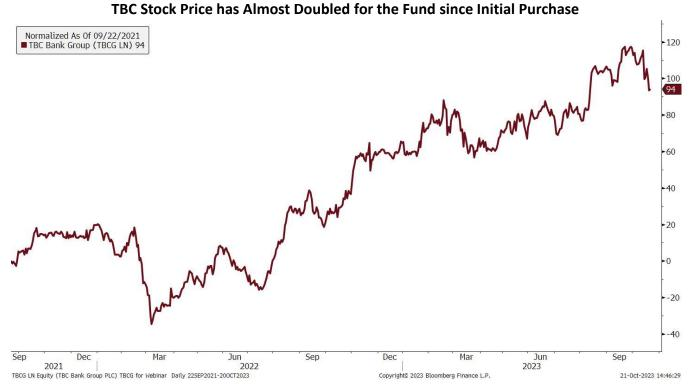
Source: Bloomberg

Kaspi – A Highly Profitable Fintech Play (5% weight in the fund)



TBC Bank - High Growth Bank in Georgia with Exposure to Uzbekistan (4% weight in the fund)

- Market cap USD 1.8 billion.
- 2024 estimated net profit of USD 539 million.
- Trades at 2024 P/E of only 3.8x.
- RoE of 26%.
- 5 Year EPS CAGR 22%.



Source: Bloomberg, % change in prices between 22nd September 2021 – 20th October 2023

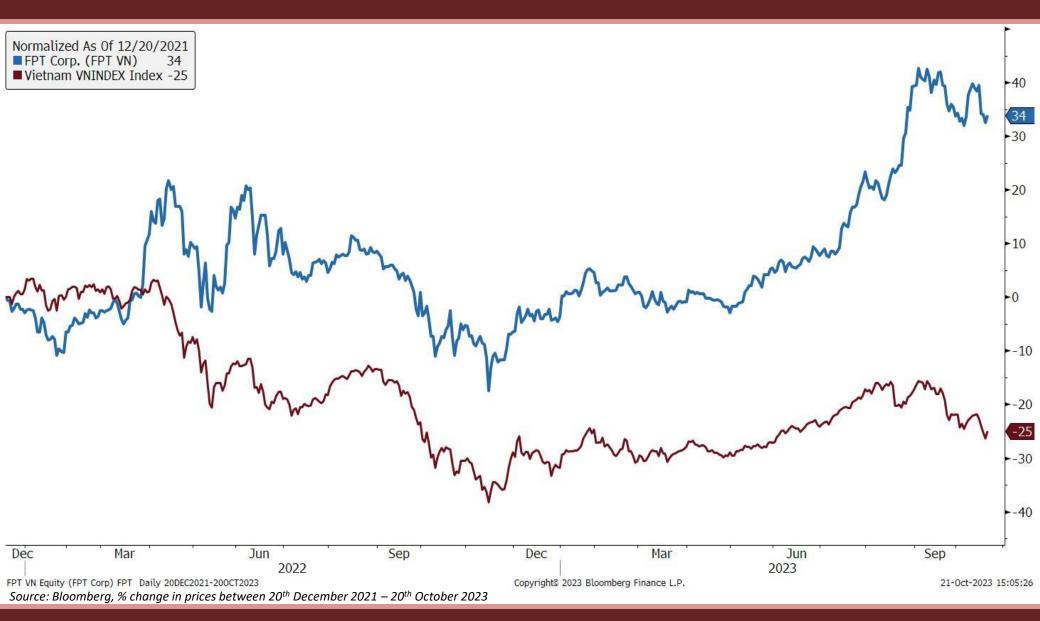
FPT Corp – A Key Beneficiary of the U.S. Tech Supply Chain Shift (2% weight in the fund)

				2024 Earnings	2024 Software Outsourcing Revenues	
Ticker	Company	Market Cap (USD mn)	2024 P/E	Growth	(USD mn)	RoE (%)
FPT VN Equity	FPT CORP	4,808	15.3	23%	1,200	28.1
ZENT IN Equity	ZENSAR TECH LTD	1,393	18.4	4%	666	11.6
MPHL IN Equity	MPHASIS LTD	4,920	21.1	17%	1,873	22.0
BSOFT IN Equity	BIRLASOFT LTD	1,816	23.0	18%	699	13.2
SSOF IN Equity	SONATA SOFTWARE	1,874	23.2	25%	1,303	37.7
COFORGE IN Equity	COFORGE LTD	3,700	26.0	27%	1,287	22.4
PSYS IN Equity	PERSISTENT SYSTEMS	5,464	32.1	25%	1,361	25.1

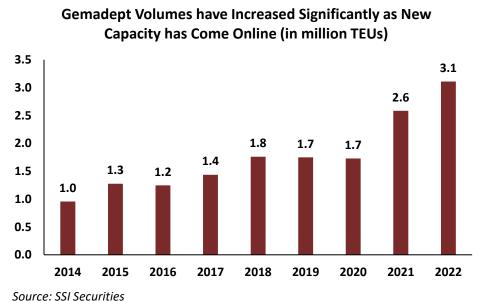
Source: AFC Research, Bloomberg

- FPT software outsourcing business has made big inroads into global markets.
- FPT software outsourcing business has similar revenue now to Indian mid-sized IT companies.
- FPT education business well leveraged to future technology supply chain shift trends.

FPT Corp – A Key Beneficiary of the U.S. Tech Supply Chain Shift (2% weight in the fund)



Gemadept – The Best Trade Proxy Play in Vietnam (2% weight in the fund)





- Gemadept is the largest private port operator in Vietnam.
- It has ports in strategic locations in the north and south of Vietnam.
- A clear beneficiary for Vietnam's trade story.

Sunshine Holdings – Undiscovered Consumption Play in Sri Lanka (1% weight in the fund)

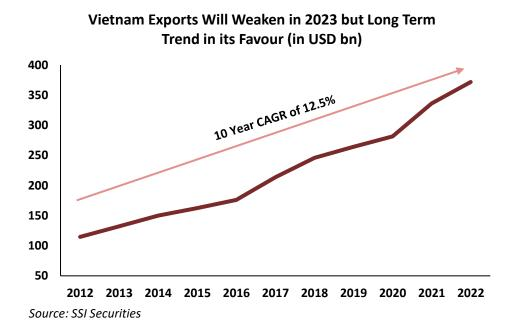
- Market cap USD 74 million.
- No. 1 market share in Sri Lanka retail tea market.
- No. 2 player in pharmaceutical distribution in Sri Lanka.
- 2024 P/E of 6.9x.
- 5 Year EPS CAGR 26%.



Source: Bloomberg, % change in prices between 29th December 2017 – 20h October 2023

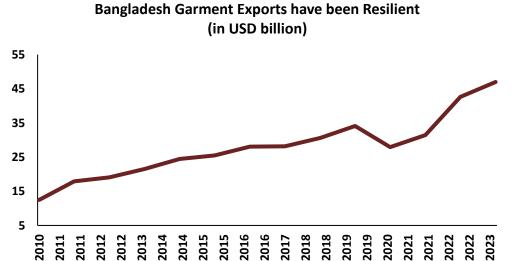
Vietnam is the Prime Beneficiary in Asia of the Supply Chain Shift





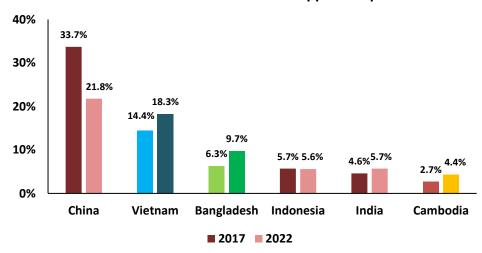
- Comprehensive Strategic Partnership with the U.S. will strengthen Vietnam's trade flows.
- Foreign direct investments into Vietnam still solid despite slower global growth.
- Vietnam's access to free trade agreements will support future export growth.

Bangladesh also Benefitting from Shifting Supply Chains



Source: Bangladesh Garment Manufacturers & Exporters Association, financial year ending June

Post the Trade War, Asian Frontier Countries have Increased Market Share in U.S. Apparel Imports



Source: U.S. Office of Textiles and Apparel Trade Data

- Bangladesh garment exports have been resilient in the last twelve months and grew by 10.3% in FY23.
- Asian frontier countries have gained market share in garment exports post the U.S-China trade tensions.

Supply Chain Diversification in Central Asia – Georgia the Key Beneficiary





Source: www.middlecorridor.com

- Georgia is the key beneficiary of the supply chain shift in Central Asia. Year to date GDP growth of 7.0% after 2022 GDP growth of 10.1%.
- The Trans-Caspian International Transport Route is seeing an increase in volumes.

Key Message – Buy Asian Frontier Markets in case of a Global Correction

AFC Asia Frontier Fund Portfolio Fundamentals are Solid

D/F	n /n	P/Cash		Return on	Debt/	Historical 3 Year
P/E	P/B	Flow	Yield	Equity	Equity ratio	Earnings CAGR
6.2	1.0	8.5	3.5%	29.6%	0.5	24.3%

Source: AFC Research, Bloomberg, P/E is trailing 12 months, as of 30th September 2023

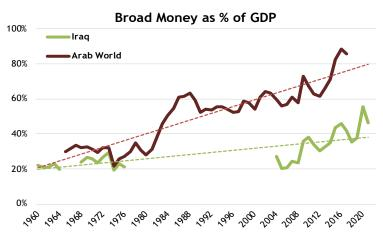
- Asian frontier markets have rallied strongly so far in 2023 in-line with our calls. Pakistan and Sri Lanka have rallied as discussed in July 2023.
- Monetary policies in most Asian frontier countries expected to remain less hawkish which is positive for investor sentiment.
- Higher for longer talk from the U.S. Fed + Middle East tensions markets will be volatile.
- Geopolitics is a near term risk though Asian frontier countries now better placed to handle an oil price shock (Bangladesh, Pakistan and Sri Lanka now all in an IMF program).
- Maybe some softness now after strong run but momentum in Asian frontier markets should continue into 2024: lower interest rates, discounted valuations, recovery in earnings, and political clarity.

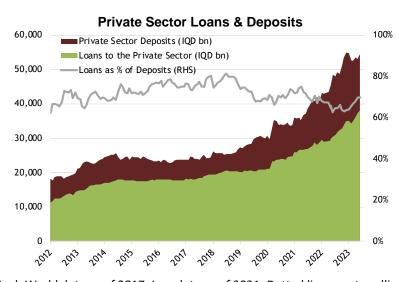
AFC Iraq Fund

AFC Iraq Fund – Outperforming all Global Benchmarks Last Year, and Strong YTD Absolutely and Relatively

Stability and Investment Spending

- Last webinar, discussed stability and investment spending by looking at construction and supermarkets.
- AFC Investment thesis for banks: opportunity for the group to grow earnings multiple times from current levels as the country moves towards a full adoption of banking and away from cash.
- Thesis in action over the last few years of relative stability, and positive macro environment.
 - Lending to the private sector increased by 11% for the year by July 2023, following increases of 18%, 14%, 23%, and 4% respectively in 2022, 2021, 2020, and 2019.
 - Private sector deposits increased by 3% for the year by July, following increases of 27%, 20%, 17%, and 12% in 2022, 2021, 2020, and 2019 respectively.





Top chart: Source, World Bank. Arab World data as of 2017, Iraq data as of 2021. Dotted lines are trendlines. Bottom chart: Source CBI, data as of July 2023.

AFC Iraq Fund – Outperforming all Global Benchmarks Last Year, and Strong YTD Absolutely and Relatively

Iraq is Just Emerging from a Brutal Multi-Year Bear Market

- The equity market is in the process of emerging from a multi-year bear market that saw the RSISX USD Index at the end of 2020 down by 68% from its 2014 all-time high.
- The index is up 78.3% YTD, but it is till 33.3% below the 2014 high. The fund is up and estimated 89.7% YTD, but its riskreward proposition still attractive versus other markets.
- (data and estimates as of 24th October).
- Attractive risk-reward profile versus other global markets.



Source: Iraq Stock Exchange, Rabee Securities, Bloomberg, AFC Research. Top chart data as of 19th October, Bottom chart data as of 24th October

AFC Uzbekistan Fund



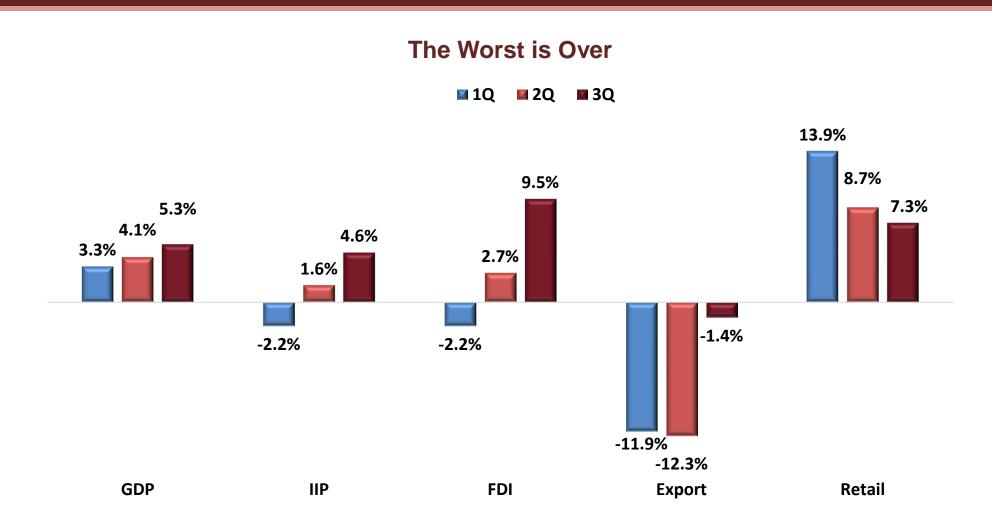
Macro Update

- 2 Eurobonds 3x oversubscribed:
 - 3-year UZS denominated ~USD: 348 mln @ 16.25%.
 - 5-year USD-denominated USD 660 mln @ 8.12%.
- Inflation: reached 9.2% in September.
- GDP: IMF forecasts 5.5% GDP growth (2023-2024).
- 4.3 million tourists visit in first 8 months of 2023 vs 5.2 million in 2022.

Capital Markets Sandbox Legislation

- 4th September Presidential decree #291 signed "on additional measures of development of Uzbekistan's capital markets".
- Commencing from Q2 2024 under National Agency of Prospective Projects (new independent financial regulator).
- Tax breaks for investors extended to 2028.
- Regulator to work with CB on legislation enabling foreign brokers to partner and operate sub-accounts for clients.
- Connect to Clearstream by mid-2025.
- Tax incentives for Uzbek nationals to invest into capital markets

AFC Vietnam Fund

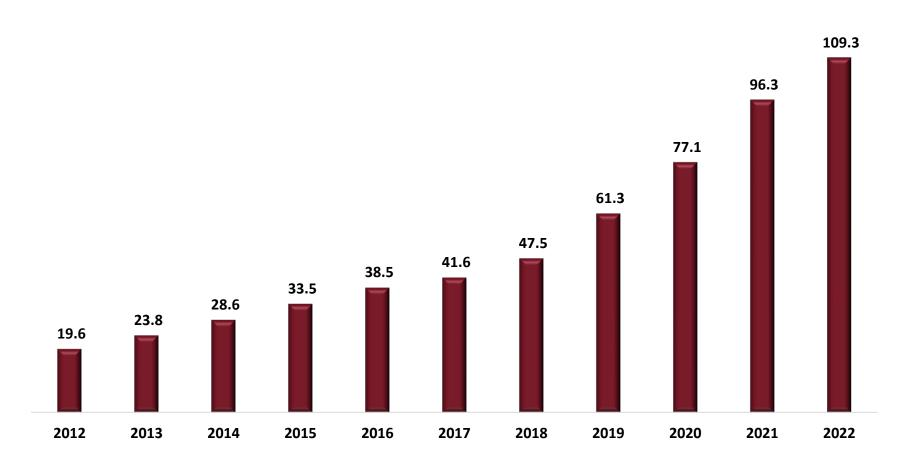


Source: GSO, AFC Research



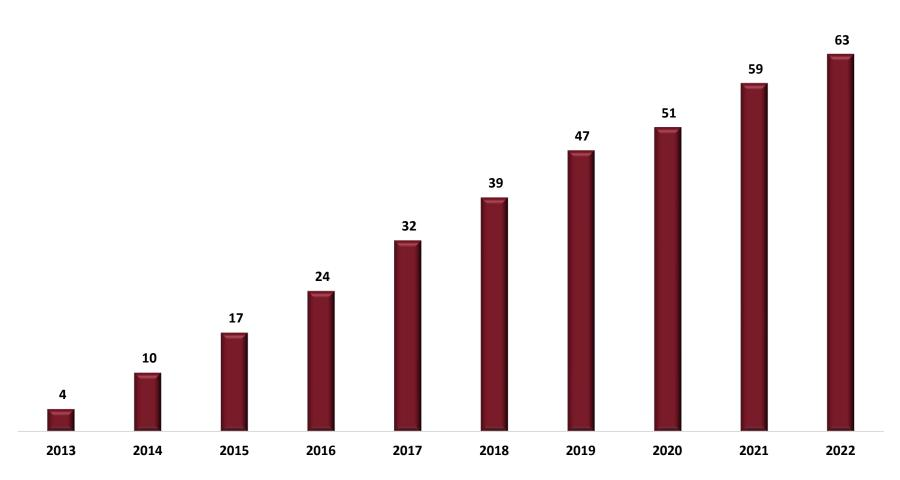
Exports to the U.S.

Exports to U.S. Accelerated (USD bn)



Source: GSO, AFC Research

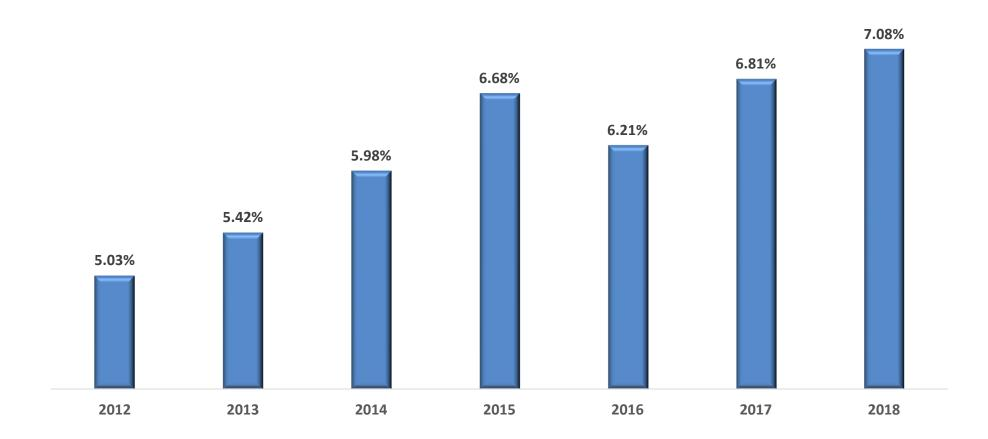
FDI from South Korea to Vietnam Skyrocketed (USD bn, accumulated)



Source: AFC Research

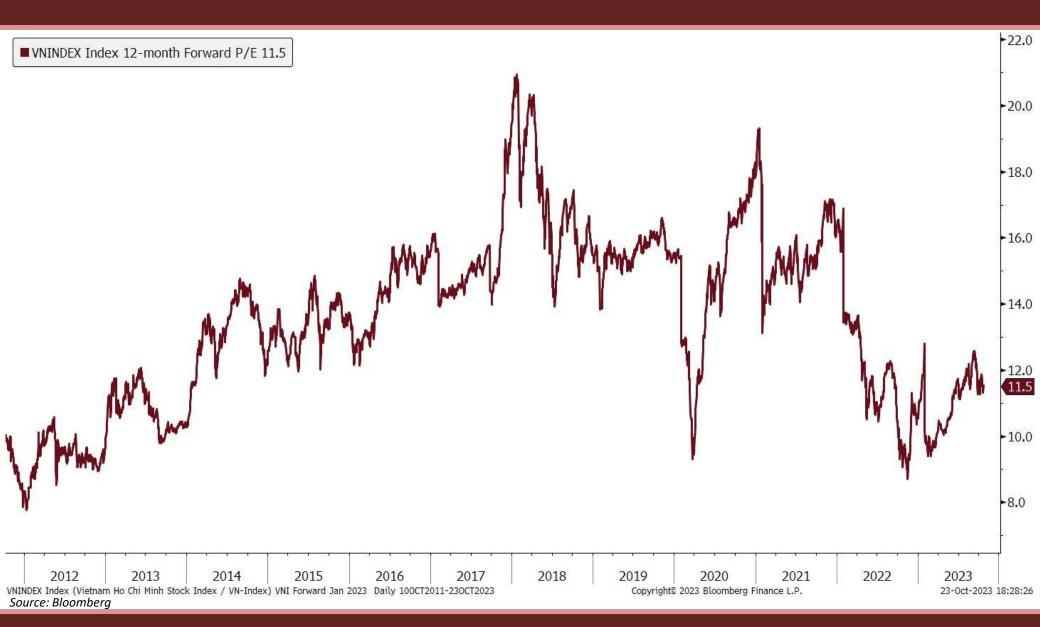
Economy Accelerated

Strong GDP Growth (%)



Source: Bloomberg, as of 24th July 2023

Opportunities are Back



Why Asia Frontier Capital?

For further information on how to subscribe to our funds please contact our Marketing Director Peter de Vries at pdv@asiafrontiercapital.com

- The only investment firm which can offer pure listed equity exposure to Asian frontier markets.
- Focussed approach only on Asian frontier markets not getting distracted by potential opportunities in other regional markets.
- Proven track record across all funds and all four funds have outperformed their benchmarks.
- No turnover in investment team has led to large and deep knowledge pool on Asian frontier companies and economies as well
 as on the ground connections.
- Conduct on the ground research and have AFC investment staff on the ground in Iraq, Uzbekistan, and Vietnam.
- Within the global frontier markets universe, Asian frontier markets offer the most attractive growth rates, demographics as well as liquidity.
- Structural shift of supply chains is expected to benefit Asian frontier markets more because of their close proximity to Asian supply links, free trade agreements and large young workforce.
- Benchmark agnostic approach which gives importance to on the ground research.

Learn More on Asian Frontier Markets!

Recent Media Appearances

<u>3rd October 2023 - RTHK Money Talk – Ruchir Desai discusses the Strong Outperformance of Asian Frontier Markets so far in 2023</u> with Nitin Dialdas

20th September 2023 - Peter Lewis' Money Talk: Ruchir Desai, Co-Fund Manager of the AFC Asia Frontier Fund discusses the positive impact of closer U.S. – Vietnam relations as both countries upgrade their relationship to a Comprehensive Strategic Partnership (from 37:22)

22nd June 2023 - Bloomberg TV: Asia Frontier Capital's Desai on Frontier Markets

12th January 2023 - Frontier Markets News Podcast - Sri Lanka's on the brink again ... but this time it's a good thing - Ruchir Desai discusses Sri Lanka with Dan Keeler

12th April 2022 - Podcast with AFC Uzbekistan Fund's CIO Scott Osheroff, Doug Casey, and Matthew Smith

Visit our informative website to learn more about Asian frontier markets or read our monthly newsletter by clicking the links below

https://www.asiafrontiercapital.com/

https://www.asiafrontiercapital.com/newsletter/monthly-newsletter.html

ASIA FRONTIER CAPITAL LTD.

Thomas Hugger, CEO and Fund Manager, Hong Kong

Email: th@asiafrontiercapital.com

Tel: +852 3904 1015, Fax: +852 3904 1017

Ruchir Desai, Fund Manager, Hong Kong

Email: rd@asiafrontiercapital.com

Tel: +852 3904 1016, Fax: +852 3904 1017

Peter de Vries, Marketing Director, Hong Kong

Email: pdv@asiafrontiercapital.com

Tel: +852 3904 1079, Fax: +852 3904 1017

Website: www.asiafrontiercapital.com

Registered Office:

c/o Intertrust Corporate Services (Cayman) Ltd, One Nexus Way, Camana Bay, Grand Cayman KY1-9005, Cayman Islands

Hong Kong Office:

Asia Frontier Investments Limited 1805, 18/F, Hing Yip Commercial Centre, 272-284 Des Voeux Road Central, Hong Kong

Asia Frontier Investments Limited is licensed by SFC Hong Kong for Type 4 (advising on securities) and Type 9 (asset management)

Disclaimer

This Presentation is presented solely for purposes of discussion to assist prospective investors in determining whether they have a preliminary interest in the investment opportunity described herein. Under no circumstances is it to be used or considered as an offer to sell, or a solicitation of an offer to buy, any security or other interest in AFC Asia Frontier Fund, AFC Umbrella Fund or any other fund related thereto (the "Fund"). Offers and sales of interests in the Fund will not be registered under the laws of any jurisdiction and will be made solely to qualified investors under all applicable laws. Potential investors must read the entire Offering Memorandum delivered by the Fund and the disclosure in this Subscription Agreement. Nothing contained herein shall be deemed to be binding against, or to create any obligations or commitment on the part of, any potential investor or the Asia Frontier Capital (the "Fund Sponsors"). The Fund Sponsors reserve the right, in their sole and absolute discretion with or without notice, to alter the terms or conditions of this Presentation and the Fund and/or to alter or terminate the potential investment opportunity described herein. Potential investors are not to construe this Presentation as investment, legal or tax advice. Prior to making any potential investment, potential investors should consult with their own legal, investment, accounting, regulatory, tax and other advisors to determine the consequences of the potential investment opportunity described herein and to arrive at an independent evaluation of such potential investment opportunity.

By accepting this Presentation, the recipient agrees not to copy, distribute, discuss or otherwise disclose this Presentation or the contents hereof (including the potential investment opportunity described) or any other related information provided by the Fund Sponsors or by its agents to any person other than employees of recipient evaluating this potential investment opportunity on recipient's behalf without the prior written consent of the Fund Sponsors.

While the information contained herein has been obtained from various sources which the Fund Sponsors believe, but does not guarantee, to be reliable, the Fund Sponsors do not represent that it is accurate or complete and it should not be relied upon as such. No person has been authorized to give any information or make any representation or warranty regarding the subject matter hereof, either express or implied, and, if given or made in this Presentation, in other materials or verbally, such information, representation or warranty cannot and should not be relied upon nor is any representation or warranty made as to the accuracy, content, suitability or completeness of the information, analysis or conclusions or any information furnished in connection herewith contained in this Presentation and it is not to be relied upon as a substitute for independent review of the underlying documents, available due diligence information and such other information as prospective investors may deem appropriate or prudent to review. The Fund Sponsors, their agents, their respective affiliates, and each of their respective shareholders, members, officers, directors, managers, employees, counsel, advisors, consultants and agents ("Representatives"), expressly disclaim any and all liability for express or implied representations or warranties that may be contained in, or for omissions from or inaccuracies in, this Presentation or any other oral or written communication transmitted or made available to a prospective investor or its Representatives. Without limiting the generality of the foregoing, nothing contained herein is or shall be relied upon as a promise or representation as to any matter, including, without limitation, the future performance of the potential investment opportunity described herein. None of the Fund Sponsors, their agents, or their respective Representatives is under any obligation to correct any inaccuracies or omissions in this Presentation. Each prospective investor will have the sole responsibility for verifying the accuracy of all information furnished in this Presentation and in any other due diligence information furnished to a prospective investor, and each prospective investor shall have the sole responsibility for determining the value of the potential investment based on assumptions said prospective investor. believes to be reasonable. There shall be no recourse against the Fund Sponsors or any of their Representatives in the event of any errors or omissions in the information furnished, the methodology used, the calculations of values or conclusions. Without limiting the generality of the foregoing, any historical information or information based on past performance included herein is for informational purposes only, has inherent limitations and is not intended to be a representation, warranty or guarantee of future performance. All of the information presented herein is subject to change without notice. Actual returns to potential investors may be lower than the figures shown herein. Projected performance data shown constitutes "forward-looking information" which is based on numerous assumptions and is speculative in nature. Actual results may vary significantly from the values and rates of return projected herein. There can no assurance that the Fund will realize its rate of return objectives or return of investors' capital. Potential investors should have the financial ability and willingness to accept the risks (including without limitation the risk of loss and lack of liquidity) characteristic of investments in entities such as the Fund.

AN INVESTMENT IN THE FUND WILL NOT BE APPROPRIATE FOR ALL INVESTORS. INTERESTS IN THE FUND WILL INVOLVE A HIGH DEGREE OF RISK AND ARE INTENDED FOR SALE ONLY TO SOPHISTICATED INVESTORS WHO ARE CAPABLE OF UNDERSTANDING AND ASSUMING THE RISKS INVOLVED. INVESTORS MAY LOSE ALL OR SUBSTANTIALLY ALL OF THEIR INVESTMENT.

THE INTERESTS IN THE FUND HAVE NOT BEEN REGISTERED UNDER THE U.S. SECURITIES ACT OF 1933, AS AMENDED (THE "SECURITIES ACT"), OR THE APPLICABLE SECURITIES LAWS OF ANY US. STATE OR ANY NON-U.S. JURISDICTION, AND ARE BEING OFFERED AND SOLD IN RELIANCE ON EXEMPTIONS FROM THE REGISTRATION REQUIREMENTS OF THE SECURITIES ACT AND ANY SUCH APPLICABLE LAWS. INTERESTS IN THE FUND HAVE NOT BEEN APPROVED OR DISAPPROVED BY THE US. SECURITIES AND EXCHANGE COMMISSION OR BY THE SECURITIES REGULATORY AUTHORITY OF ANY STATE OR ANY OTHER RELEVANT JURISDICTION, NOR HAS ANY OTHER AUTHORITY OR COMMISSION PASSED UPON THE ACCURACY OR ADEQUACY OF THIS MEMORANDUM. ANY REPRESENTATION TO THE CONTRARY IS UNLAWFUL.

- * By accessing information contained herein, users are deemed to be representing and warranting that they are either a Hong Kong Professional Investor or are observing the applicable laws and regulations of their relevant jurisdictions.
- ** The Funds are registered for sale to investors in Japan, Switzerland (qualified investors), Hong Kong & UK (professional investors), Singapore (accredited investors) and USA (accredited investors and qualified purchasers).
- *** For Switzerland only: This is an advertising document. The state of the origin of the fund is the Cayman Islands. This document may only be provided to qualified investors within the meaning of art. 10 para. 3 and 3ter CISA. In Switzerland, the representative is Acolin Fund Services AG, Leutschenbachstrasse 50, 8050 Zurich, Switzerland, whilst the paying agent is NPB Neue Privat Bank AG, Limmatquai 1 / am Bellevue, 8024 Zurich, Switzerland. The basic documents of the fund report may be obtained free of charge from the representative. Past performance is no indication of current or future performance. The performance data do not take account of the commissions, if any, and fund transfer costs incurred on the issue and redemption of units.