

Fund Category Vietnam	Public Equities					
Country Focus Vietnam						
	at NAV (five business ore month end)					
	Monthly at NAV 60 days notice					
Benchmark VN Inde	VN Index					
Fund Manager Vicente	Nguyen					
	ntier Capital (Vietnam) man Islands					
Investment Advisor Asia Fro	ntier Investments Ltd., ong					
Fund Base Currency USD						
Minimum Investment USD 10,	000					
Subsequent Investments USD 1,0	00					
Management Fee 1.8% p.a	. of NAV					
	a. of AV appreciation watermark					
Fund Domicile Cayman	Islands					
Launch Date 23 Dece	mber 2013					
Custodian Bank Viet Cap Minh Ci	ital Securities, Ho Chi					
Auditor Ernst &	Young, Hong Kong					
Administrator Custom	House, Singapore					
- Custom	ong Kong					

#### **Contact Information**

Asia Frontier Capital Ltd.

www.asiafrontiercapital.com

Mr. Andreas Vogelsanger, CEO Asia Frontier Capital (Vietnam) Ltd. Tel: +66 84435 7472, Fax: +852 3904 1017 av@asiafrontiercapital.com

Registered Office: c/o Intertrust Cayman Islands

190 Elgin Avenue, George Town KY1-9007, Cayman Islands

Hong Kong Office:

Asia Frontier Investments Limited 905, 9th Floor, Loon Kee Building 267-275 Des Voeux Road Central Hong Kong



## AFC VIETNAM FUND UPDATE

The market was little changed in the first two weeks of March. Individual stock price movements in the blue-chip sector were dictated primarily by expectations and announcements of the upcoming quarterly rebalancing by ETF's. The broader market was also little changed while market breath was losing momentum over the past couple of days. The indices in HCMC and Hanoi were +0.5% and +0.7% respectively. According to internal calculations the NAV of our fund was slightly down at USD 1,670 (-0.9%).

### Market developments

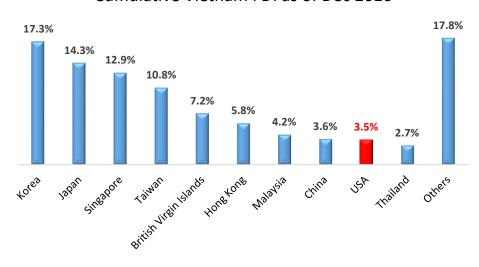
#### Vietnam will most likely NOT be affected by "Trumponomics"

If we look how "Trumponomics" will affect Asia, one can probably assume that the US will take a tougher stance mainly against China, but what about the other Asian countries and what does a "tougher stance" mean?

We think Trump will take certain measurements to make life difficult especially for US companies producing abroad and then exporting these goods to the US, similar to Ford, Carrier or Apple. He will probably target countries where the US has a high trading deficit and certain sectors / key product groups.

Let's first take a look at the cumulative foreign direct investments (FDI) into Vietnam.

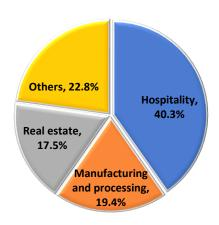
#### Cumulative Vietnam FDI as of Dec 2016



Source: VietCapital



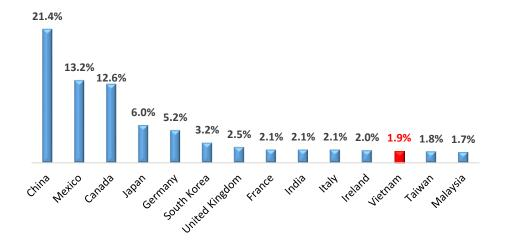
### US FDI in Vietnam by Sector



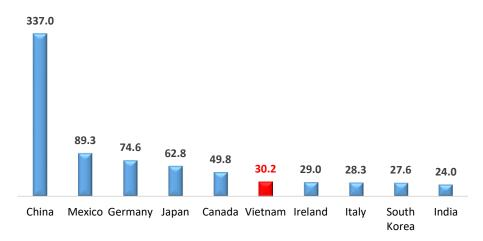
Source: VietCapital

As you can see from the numbers above, the US only accounted for 3.5% of total FDI in Vietnam. But how relevant are Vietnamese exports to the US and how big is the trade deficit between the US and Vietnam?

### US Imports by Country - 2016



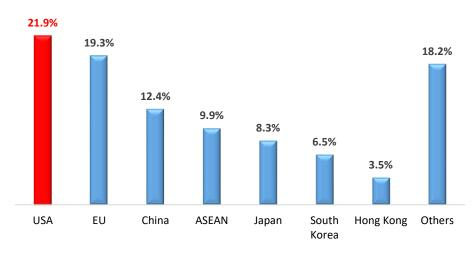
US Trade Deficit by Country (USD bn) - 2015



Source: US Census Bureau / Bloomberg

Again, Vietnam accounts only for 1.9% of total US imports while the trade deficit is nowhere close to the numbers of China and Mexico. But for Vietnam, the US is an important market.

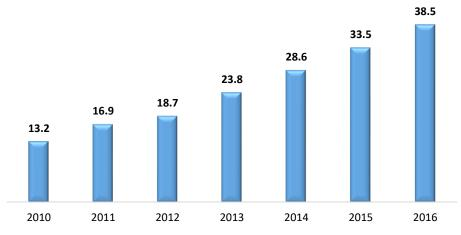
### Vietnam Export Markets - 2016



Source: GSO

It is actually Vietnam's largest export market with 21.9% of total exports and growing fast...

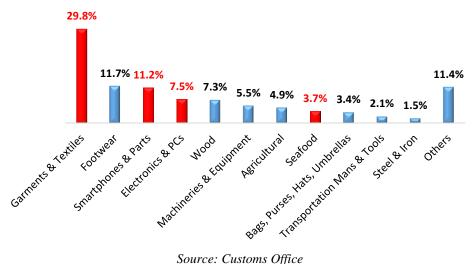
Vietnam's Export to US (USD bn)



Source: Customs Office

But what exactly is Vietnam exporting to the US?

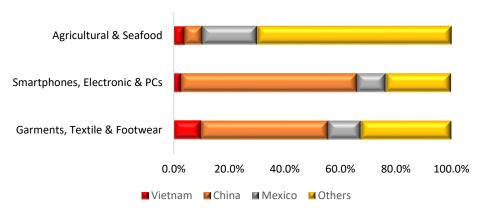
### Vietnam Exports to US (USD bn) - 2016



Source: Customs Office

It is assumed that the Trump administration will be focusing mainly on 3 specific product groups, such as - Smartphones, Electronic & PCs – Garments, Textile & Footwear – Agricultural & Seafood.

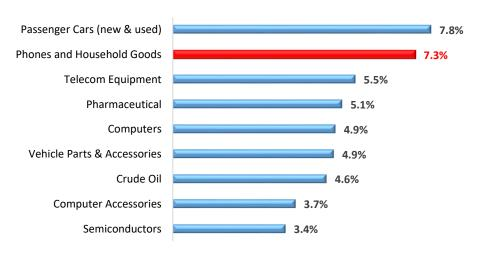
# US Import Contribution of Key Products - 2015



Source: US Census

As you can see from the table above, Vietnam's contribution of these 3 key product groups is still relatively small. We were very pleasantly surprised when we saw an announcement of a Chinese polyester and fiber manufacturer to open a plant in Tay Ninh in February, making China the second largest FDI investor after Singapore in February! Maybe Vietnam will become a net beneficiary of all this US-China tensions after all?

### US Imports by Main Products - 2016



Source: US Census Bureau

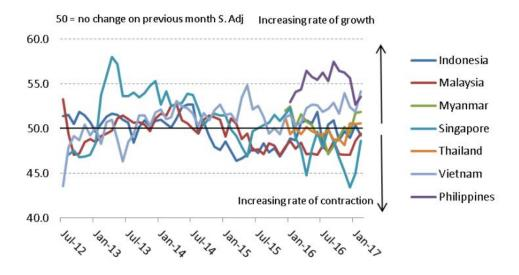
We do think that mobile phones could be targeted by the Trump administration, but this will be a much bigger issue for China than Vietnam, since Apple is a US company producing in China and exporting from there to the US. In Vietnam, we have of course Samsung producing almost all their mobile phones in Vietnam, but given that Samsung is a Korean company and that their market share in the US is only 25.5% in comparison to Apple with around 62%, Vietnam will probably not be affected.

Irrespective of the outcome of "Trumponomics", our portfolio is very well positioned. Only 4 out of a total of around 80 companies are in one of these three sectors, representing only about 5% of our total portfolio. Those 4 companies are currently trading between 5.8x and 10x earnings and offer an average dividend yield of 11%. We are therefore not worried at all, whatever the outcome from the impending "Trumponomics" will be.

#### **Economy**

Vietnam PMI index surged to a 21 months' record high in February to 54.2 from 51.9 in the previous month, according to Nikkei, IHS Markit. Vietnam is now leading the pack among ASEAN countries such as Thailand (50.6), Malaysia (49.9), Singapore (48.6) and the Philippines (53.6). This impressive outcome was mainly due to increase of new orders and improving business environment.

# **National Manufacturing PMI**



Sources: Nikkei, IHS Markit

Macroeconomic Indicators									
	2013	2014	2015	2016	Feb-17				
GDP	5.42%	5.98%	6.68%	6.21%	6.21%				
Industrial production (YoY)	5.90%	7.60%	9.80%	7.50%	2.40%				
FDI disbursement (USD bn)	11.5	12.4	14.5	15.8	1.55				
Exports (USD bn)	132.2	150	162.4	176.6	27.3				
Imports (USD bn)	131.3	148	165.6	174.1	27.4				
Trade balance (USD bn)	0.9	2	-3.2	2.52	-0.10				
Retail sales (YoY)	12.60%	10.60%	9.50%	10.20%	8.70%				
CPI (YoY)	6.03%	1.86%	1.34%	4.74%	5.02%				
VND	21,125	21,405	22,540	22,600	22,790				
Credit growth (YoY)	12.50%	14.00%	17.30%	16.50%	2.18%				
Foreign reserves (USD bn)	32	36	36	41	41				

Source: AFC research, SSI, GSO, SBV, VCB

**Domestic consumption**: Though retail sales rose only 5.6% YoY in 2M 2017, the lowest rate in four years, strong consumer confidence, which accelerated to rank fifth in the world, should underpin domestic demand growth.

**Industrial production**: IIP will continue to recover in March, supported by strong PMI of Vietnam and neighbors. The index of industrial production (IIP) rose 15.2% YoY in February, mainly driven by the manufacturing sector's strong growth of 22.4% YoY. However, decreasing crude oil output volume slowed IIP growth for 2M 2017 compared to the same period last year.

**State budget**: The government is showing signs it can keep the deficit (excluding principal repayment) at 3.5% of GDP in 2017. Vietnam's fiscal balance was in a surplus of VND10 trillion (USD438.6 million) in 2M 2017. The recovery of oil prices helped improve state revenues while public investment grew 30% YoY in 2M 2017.

**Trade**: Samsung Display's USD2.5 billion mega project will underpin growth of machinery and equipment imports. Export revenue increased 15.4% YoY to USD27.3 billion in 2M 2017 (vs +2.9% in 2M 2016), helping ease concerns over global market uncertainties. Meanwhile, import revenues surged 20% YoY to USD27.4 billion in 2M 2017 (-6.6% in 2M 2016).

**FDI**: Total registered FDI, including share purchases, increased 15.1% YoY, while disbursed FDI rose 3.3% YoY, still growing but at lower rates than 2M 2016.

**Inflation**: We expect softer inflation due to lower prices of gas and gasoline. Vietnam's February CPI rose 0.23% MoM and 5.02% YoY, mainly driven by higher prices in the housing & construction materials and transportation categories. Monthly inflation for February softened from last month (0.46% MoM) because of the transportation group's lower inflation and weaker consumption demand after the Tet holiday.

### **Subscription**

The subscription deadline for this month will be the 27<sup>th</sup> March and if you would like any assistance with the investment process please be in touch with Andreas Vogelsanger.

Best regards,

AFC Vietnam Fund

#### Estimated NAV as of 14<sup>5h</sup> March 2017

NAV	USD 1,670*				
Since Inception	+67%*				
Inception Date	23/12/2013				

**Monthly Performances AFC Vietnam Fund** 

		Jan	Feb	Mar	Apr	May	Jun	Jul	Aug	Sep	Oct	Nov	Dec	YTD
2013	USD												+2.37%	+2.37%
2014	USD	+8.75%	+4.50%	+2.18%	-4.65%	-0.32%	+1.45%	+1.86%	+5.49%	+3.87%	+2.83%	+2.50%	+0.60%	+32.50%
2015	USD	+0.44%	+1.76%	-0.96%	+1.93%	-0.48%	+0.06%	+0.22%	-4.57%	+1.18%	+6.90%	-1.82%	+0.25%	+4.62%
2016	USD	-0.10%	+3.30%	+1.28%	+3.17%	+1.40%	+4.97%	+3.0%	+0.13%	+0.11%	-1.83%	+0.88%	-1.76%	+15.29%
2017	USD	+1.90%	+1.10%	-0.9%*										+2.1%*

<sup>\*</sup>According to internal calculations

By accessing information contained herein, users are deemed to be representing and warranting that they are either a Hong Kong Professional Investor or are observing the applicable laws and regulations of their relevant jurisdictions.

#### DISCLAIMER

Investments in equities in Vietnam are subject to market risk, idiosyncratic risk, liquidity risk, and currency exchange rate risk. The fund may use financial derivative instruments as a part of the investment process. This document does not constitute an offer to sell, or a solicitation of an offer to buy shares in AFC Vietnam Fund. We will not make such offer or solicitation prior to the delivery of an offering memorandum, the operating agreement or articles of association, a subscription booklet, and other materials relating to the matters herein. Before making an investment decision, we advise potential investors to read these materials carefully and to consult with their tax, legal, and financial advisors. The materials have not been reviewed by the regulatory authority of any jurisdiction. Investment is open only to accredited investors as defined by the relevant legal jurisdiction of residence and/or nationality. We have compiled this information from sources we believe to be reliable, but we cannot guarantee its accuracy. We present our opinions without warranty. Past performance is no guarantee of future results. © 2016 Asia Frontier Capital Limited. All rights reserved.

<sup>\*</sup>The representative of the Fund in Switzerland is Hugo Fund Services SA, 6 Cours de Rive, 1204 Geneva. The distribution of Shares in Switzerland must exclusively be made to qualified investors. The place of performance and jurisdiction for Shares in the Fund distributed in Switzerland are at the registered office of the Representative. The fund is authorized for distribution to professional investors in Hong Kong, Japan, Singapore and the UK.